# INTERSECT Ceramic

an Architectural Ceramics brand

















www.architessa.com


COLORS



Simply White - 13x24



Simply White - 4x16



Simply White - 3x6




Ash Grey - 4x16



Ash Grey - 3x6



DECO





AVAILABLE SIZES		FIELD			DECO		TRIM	
		13"x24"	3"x6"	4"x16"	4"x16" BLOCKS	4"x16" LINES	3"x6" B/N	4"x16" B/N
	Ash Grey		G,M	G,M	G	G	G,M	G,M
	Simply White	G,M	G,M	G,M	G	G	G,M	G,M

G= Glossy, M= Matte

Lead times for specialty  $\vartheta$  non-stocked items varies depending on product ordered, quantity, and destination. Please contact ACI to determine the lead time to order samples and material.

### **DESCRIPTION**

INTERSECT is a ceramic collection that comes in 2 colors and two unique decor pieces. The collection also comes with a matching bullnose.

### **INSTALLATION & MAINTENANCE**

INTERSECT may be installed using standard ceramic installation methods and materials, as recommended by the Tile Council of North America (TCNA). An Architectural Ceramics sales representative will advise you on general installation questions.

### **TECHNICAL INFORMATION**

**ORIGIN: BRAZIL** 

**AVAILABLE FINISHES: GLOSSY, MATTE** 

TYPE: CERAMIC

EDGE: 13X24 RECTIFIED, OTHERS NON-RECTIFIED

LOOK: MONOCHROMATIC; PATTERN

APPLICATION: WALL

**USE: WALL RESIDENTIAL/COMMERCIAL** 

PACKAGING: PLEASE CONSULT YOUR YOUR ACI SALES

REP

COLOR VARIATION: V1 - UNIFORM THICKNESS: 7MM (13x24 - 9.5mm)

PORCELAIN ENAMEL INSTITUTE SCALE: N/A DYNAMIC COEFFICIENT OF FRICTION: N/A

BREAKING STRENGTH: 125LBS WATER ABSORPTION:  $7.0 \le X < 20.0$ 

STAIN RESISTANCE: CLASS A FROST RESISTANCE: N/A ENVIRONMENT: N/A

#### WEBSITE

www.architessa.com/products

### **CONTACT INFORMATION:**

www.architessa.com 1.800.287.1742

For general sales inquiries: sales@architessa.com

For commercial & hospitality sample requests: samples@architessa.com

Headquarters: 1803 Research Blvd. Suite 402 Rockville, MD 20850