



Native Woods Shiplap

Highlighting nature's woodgrain

Natural Saddle **ESLP** (clear coat) Natural Alpine Gunmetal Nightfall Riverwash Saddle Whiskey Barrel Arctic Mist Timberland

See back page for Southern Yellow Pine options

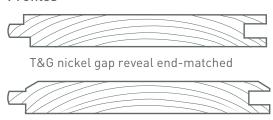
Specifications

Width: 1x6 | Thickness: 11/16-in. Lengths: 8, 10, 12, 14, 16 foot

Pattern: Interlocking T&G | End-matched

Species: Varies by region (ESLP-West/SYP-East)

Profiles



WP4/T&G V-groove joint and end-matched

Native Woods Shiplap

Bring nature's beauty home with UFP-Edge Native Woods shiplap. This tongue and groove wood cladding will make a stunning impression on walls, ceilings and on select covered exterior applications like soffits and porches.

Natural and Colorful

The inherent beauty of Native Woods shiplap is in the native knots and grain of the wood. Each board features a unique woodgrain pattern beneath a smooth surface. Available in natural or colorful prefinished options, Native Woods lets you create a custom look in less time when compared to painting or staining at the jobsite.

Precise Profiles


Select from tongue and groove nickel gap joint or a WP4 V-groove joint. The interlocking board pattern allows for a consistent gap and a more secure installation with fewer exposed fasteners.


And because every board is end-matched, installation requires fewer cuts for

Key Features

less waste.

- 1x6 6-pack kits in a variety of lengths up to 16 ft.
- WP4 (V-groove) or nickel gap reveal
- Interlocking pattern requires fewer exposed fasteners
- Prefinished to reveal the native woodgrain
- End-matched requires fewer cuts
- Perfect for interior walls and ceilings
- Use on select covered exterior applications








Native Woods Shiplap

Southern Yellow Pine





Tag us in your UFP-Edge projects @ufpEDGE









See more at ufpEDGE.com



View Native Woods shiplap online Scan QR code with your smartphone to view more detailed information on our website.