





## PORCELANOSA® TILE · KITCHEN · BATH · HARDWOOD

## QUALITY KITCHENS THAT COMBINE AESTHETIC PERFECTION WITH PRACTICALITY

PORCELANOSA kitchens are quality kitchens that combine aesthetic perfection with practicality. A perfect combination of innovative design features that embody the latest trends; creating a harmonious ambiance, they combine practical resources and functionality. PORCELANOSA kitchens stand for high quality design. With the focus on the finest materials and finishes, style, elegance and continuously evolving design is paramount.

### TABLE OF CONTENTS

Emotions Kitchens	7
Residence Kitchens	39
XTONE Countertops	63
KRION Countertops	73
Sinks & Faucets	85
Project Portfolio	91
Design Guide	97







# emotions<sup>®</sup> KITCHENS

## Emotions: The Contemporary Kitchen Range

Porcelanosa's Emotions kitchen line features a variety of features - including a large range of finishes, larger capacity units, and a system that will easily allow you to create a minimalist kitchen design that will fit perfectly into your home.



#### E1. LAMINATE



#### E2. LAMINATE











#### E4. MATTE LACQUER & E5. MATT LACQUER








































































E7.90 Roble Puro / E5.00 Perfamon Brillo



































































# Residence

## Residence: Modern and Minimalist Kitchens

Residence kitchens are contemporary and minimalist, characterized by their cutting edge features that create spaces by combining design and state-of-the-art elements. The Residence kitchen collection by PORCELANOSA has a variety of finishes and options.

## Residence FINISHES

#### R1. LAMINATE



#### R3. MATT LAMINATE



#### **R4. HPL GLOSS LAMINATE**











R1.90 Nogal Moon / R1.00 Cool





















R3.70 / R3.10 Wind Mate and Eucalyptus Smutty






































R4.60 Cement Brillo / R1.60 Eucalyptus Smutty













R1.60 Graffiti / R1.10 Etimoe Land





























### XTONE Countertops: Extra Large and Extra Thin

Made out of extra-large and thin slabs of porcelain, XTONE can be incorporated into a number of applications. XTONE is a lightweight material that is highly resistant to water, chemicals, and impacts. It is also fire, frost, and thermal resistant.



#### **MARBLE**















































# KRION® Countertops: A New Generation Solid Surface

Porcelanosa's KRION® Solid Surface provides custom design solutions that will help you create your own unique space. KRION® is an ideal material for countertops because of its antibacterial properties, ease of maintenance, wide range of color options, and high durability.

# K I C N° SWATCHES

## **SNOW SERIES**

## OI TO TT OLITIC



## **OPALE SERIES**







## **COLORS SERIES**














6703. Santorini Blue



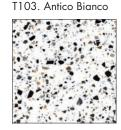


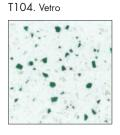
## **TERRAZZO SERIES**

T101. Bianco Classico














T904. Grigio Classico



## **NATURE SERIES**

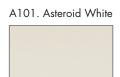




## **ROYAL + SERIES**




## **ASTEROID SERIES**



A501. Asteroid Mocha A504. Asteroid Cream



**ROYAL SERIES** 

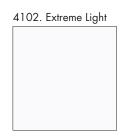









LIGHT SERIES









COLORS + SERIES

6201. Imperial Yellow






7103. White Star



## ART VEIN SERIES

V101. Bianco Opera








































# SINKS & FAUCETS

## Sinks & Faucets: An Array of Accessories

Porcelanosa has an extensive line of kitchen faucets, sinks and hardware that are available in a variety of shapes, styles and price points. They are all designed to offer simplistic and symmetrical lines, which can easily complement your new contemporary kitchen design.

# KRION® SINKS





BASIC C606 11 13/16" X 11 13/16" DEPTH: 6 7/8" 100148962



BASIC C829 27 9/16" X 15 3/4" DEPTH: 6 3/4" 100148966



BASIC C607 15 3/4" X 15 3/4" DEPTH: 7" 100148963



BASIC C830 30 5/16" X 15 3/4" DEPTH: 9 1/4" 100148967



BASIC C827 13 3/8" X 15 3/4" DEPTH: 6 3/4" 100148964



BASIC C832 19 11/16" X 15 3/4" DEPTH: 6 11/16" 100158407



BASIC C835 7 7/8"X 15 3/4" DEPTH: 5 1/2" 100244056

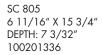


BASIC U802 19 11/16"X15 3/4" DEPTH: 11 13/16" 100213198

# STAINLESS STEEL SINKS









SC 817 29 1/8" X 15 3/4" DEPTH: 7 7/8" 100211961



SC 815 13 3/8" X 15 3/4" DEPTH: 7 7/8" 100211960



FLAT DRAINER RACK 100200241



SC 605 15 3/4" X 15 3/4" 100211935



COLLANDER




SC 816 19 11/16" X 15 3/4" DEPTH: 7 7/8" 100211925



DISH DRAINER RACK 100201370

# STAINLESS STEEL SINKS





SC 812 13 3/8" X 15 3/8" 100211942



SC 604 15 3/4" X 15 3/8" DEPTH: 7 7/8" 100211941



SC 813 19 11/16" X 15 3/8" 100211926



SC 814 30 11/16" X 15 3/8" 100211914



SC 809 13 3/8"X 15 3/4" DEPTH: 1 3/8" 100211961



SC 603 15 3/4"X 15 3/4" DEPTH: 1 3/8" 100200242



SC 810 19 11/16"X 15 3/4" DEPTH: 1 3/8" 100200236



SC 811 19 11/16"X 15 3/4" DEPTH: 1 3/8" 100201823

# KITCHEN FAUCETS WITH PULLOUT



SPRING SINGLE CONTROL KITCHEN FAUCET 100141304



**URBAN STICK SINGLE** CONTROL KITCHEN **FAUCET** 100141266



**URBAN STICK XS** SINGLE CONTROL KITCHEN FAUCET 100158899



# KITCHEN FAUCETS WITHOUT PULLOUT



NK SINGLE CONTROL KITCHEN FAUCET 100141313



URBAN STICK SINGLE CONTROL KITCHEN **FAUCET** 100141265



URBAN STICK XS SINGLE CONTROL KITCHEN FAUCET 100158937







# PROJECT PORTFOLIO

## Project Portfolio: Get Inspired By Our Customers

Not sure where to start? Try getting inspired by the designs within our Project Portfolio. You can also view the Inspiration Gallery on our website to see the latest projects featuring Porcelanosa products.



Located in Dallas, Texas this private residence features Porcelanosa's products in its kitchen, master bathroom, and floors throughout the residence. The project has won the following awards: 1st place ASID Legacy of Design, 1st place KBB for Smart Bathroom, the shower seats created out of Porcelanosa's KRION® Solid Surface material won the 2nd place for Design Element for ASID Legacy Of Design, and the home has also been awarded 2nd place at the ASID Design Ovation. It has also been featured in the following publications: Dallas Style and Design, Lux Life Autumn, and Kitchen and Bath Business Magazine.

PRIVATE RESIDENCE | Los Altos, CA

Porcelanosa's newest shade of KRION® Solid Surface Material, Kelife Snow White, was used to create the kitchen countertop and island of this luxurious home located in Los Altos Hills, California. When in contact with light, K•Life is able to purify the air, selfclean, expel harmful bacteria, and eliminate chemical products. This material is ideal for use in kitchens because it has been certified as food grade and has antibacterial properties. The kitchen and recreation lounge feature the marble-look Lush White Polished 47"x47" floor tiles. The pool lounge, basement, and exterior flooring feature the Concrete Black Nature 35"x35" tile. The laminate AC4 LS 1L Boston was used in the bedroom to create a warm and inviting space.





PRIVATE RESIDENCE | Allendale, NJ

Located in Allendale, New Jersey this private residence features Porcelanosa's custom kitchen cabinetry in Blanco Snow and separate storage space in Roble Arenado. Light grey is integrated into the design of the kitchen with Porcelanosa's Ibiza Grey tile, which was used as a backsplash. The chrome finish Urban Stick XS single control kitchen faucet is also featured in the project.

## PRIVATE RESIDENCE | Riverside, CT

Porcelanosa's tile and bath products are featured throughout this luxurious home located in Riverside, Connecticut. XLIGHT Kala White Polished, Porcelanosa's extra light and thin porcelain tile, adorns the kitchen's walls and the same marble-look finish is used on the countertops with Porcelanosa's new XTONE material. The nine bathrooms throughout the home feature Porcelanosa's vanities and fixtures, all following a netural-toned palette.



PRIVATE RESIDENCE | Princeton, NJ

The redesign of this marvelous kitchen was completed in July of 2017. Porcelanosa's kitchen cabinetry in the Gris Trama Ghost finish blends seamlessly with the dividing wall, and is complemented by the wood-veneer Roble Bronce finish. The Harlem Caliza floor tile provides a sense of continuity, as it closely resembles the Gris Trama Ghost finish.

PRIVATE RESIDENCE | Sunnyvale, CA

Located in Sunnyvale, California this private residence kitchen was remodeled with 400 square feet of Porcelanosa products. From our Emotion Line collection, Porcelanosa features Roble Torrefacto and Pergamon Matte Lacquer. The upper level kitchen cabinets are veneered by a wood-looking appearance given by Roble Torrefacto. Next to them, the tall cabinets and the kitchen base feature Pergamon Matte Lacquer. The kitchen island uses KRION Ash Nature 0902, covering the countertop and at the same time creating a "waterfall" on the side.



## PENTHOUSE | Las Vegas, NV

This spectacular penthouse kitchen in Las Vegas was designed by Porcelanosa Hollywood. Porcelanosa cabinetry in a white textured glass over stainless steel frame, in conjunction with a gloss white lacquer cabinet with integrated handle was used to set the stage for the kitchen design. The rest of the penthouse was designed by Monica Gresser of BRAZEN Architecture.



## CONDO UNIT | Boston, MA

This upscale condominium in Boston, MA was created by interior designer Beatrice M. Fulford-Jones. Fulford-Jones' design motif includes white and tan neutral colors with soft lighting and contemporary furniture designs, creating an elegant and modern living space for its residents. Many different Porcelanosa products are used throughout the condominium's design — including bath fixtures from Urbatek and Systempool and a custom kitchen countertop created out of Porcelanosa's signature KRION® Solid Surface Material in Ash Grey.

PRIVATE RESIDENCE | Louisville, CO

This private residence located in Louisville, Colorado features Porcelanosa's XTONE marble-look countertops, custom kitchen cabinetry, and backsplash. The light Lush White Nature countertop is paired with the darker Savage Dark Nature in the kitchen. The contrast between light and dark shades spans throughout the room. Savage Dark Nature is also used for the top of the table in the office.



## PRIVATE RESIDENCE | Nashville, TN



Porcelanosa's bath and tile products were used throughout this residence located in Nashville, TN. Pieces of Porcelanosa's NK One, Hotels, Lounge, and Forma bath collections were featured.

Mitchell Designs used a neutral palette throughout the home with Porcelanosa's tiles. White tones included the Diamond White, Jersey Nieve and Marmi Blanco tiles. Grey tones included the Irish Natural tile featured on the wall of the fireplace, and the Brunei Blanco tile. The Calacata Gold, Carrara Blanco Brillo, and Marmol Carrara Blanco tiles added a marble-look where used.

## PRIVATE RESIDENCE | Short Hills, NJ

This newly built home, located in Short Hills, NJ, utilizes a variety of Porcelanosa products throughout its design. A range of Porcelanosa tiles were used throughout all five of the house's bathrooms, main living area, and two kitchens. Custom cabinetry for the main kitchen was created using cabinetry models from the Gama line from Gamadecor, which show a rustic dark wood laminate with a contrasting glossy white lacquer to create a modernized look.



# Photo by Peter Giles Photography

## PRIVATE RESIDENCE | Los Altos, CA

This private residence features Porcelanosa's Residence Kitchen cabinetry in the finishes Etimoe Night and Blanco Snow. The KRION countertops provide an antibacterial, non-porous surface, which is ideal for kitchens. The light grey Mosaico Rodano Acero backsplash compliments the neutral toned hues used throughout the space.



# DESIGN GUIDE

## Design Guide: Plan Out Your Dream Kitchen

Use Porcelanosa's Kitchen Planning Guide prior to your visit at your local showroom with one of our kitchen designers, and view some of our best design tips.

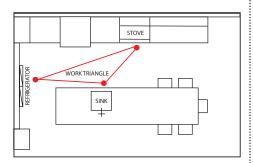
# KITCHEN DESIGN MISTAKES TO AVOID

Much of our home life takes place in the kitchen, which is why before we get down to planning the perfect kitchen for our home, it is important to consider a few basic ideas to avoid making those classic kitchen design mistakes.

## BLOCKING THE 'KITCHEN WORK TRIANGLE'

The work triangle is made up of the refrigerator, the sink and the cook top, forming the space that is used the most and therefore requires careful consideration when planning the kitchen layout, trying not to block or separate these 3 elements too much.

However, it is equally important to ensure that the kitchen work triangle is not overly small, as the resulting space will be cramped and various users will get in one another's way.





# POOR LIGHTING

Effective lighting is an essential factor in any home, something that obviously also applies to the kitchen. We must avoid creating shadows in the work area, as this is where we use kitchen utensils that could be sharp and therefore pose a hazard.

In addition to being functional, lighting can also help us to differentiate between various areas, such as the work space we have already mentioned, and the area used for eating.



# 3 OVERLOOKING VENTILATION

Apart from trying to create a kitchen space with good natural ventilation, choosing an effective extractor hood is crucial for any kitchen. One of the most important factors for consideration is to ensure that the extractor hood is positioned at precisely the right height in order to ensure a far cleaner and more pleasant kitchen.



# LACK OF STORAGE SPACE

Something that is common to all kitchen areas is the large number of utensils we use in them. And it is precisely for this reason that ample storage space is vital. What's more, when designing our kitchen layout, we must also make sure that it is easy to access.



# 5 FAILING TO CONSIDER COUNTERTOP SPACE

Another key factor that is often overlooked is the space we need to work on, despite the fact that practically all the tasks we do in the kitchen require a countertop. Therefore, when it comes to designing our kitchen layout, it is extremely important to think how much space we will be needing, particularly close to the sink and the cooker. Kitchens featuring an L or U shaped island are the ideal solution for this question.



# CHOOSING THE WRONG KITCHEN ISLAND

In relation to the previous point, and even though they are a very trendy option, including an island in our kitchen layout is often the wrong decision. If our kitchen is not the right size, an island can block the work triangle discussed in section one.



Now that you have a few basic rules for consideration when tailoring your kitchen to your needs and ensuring that you will not make any design mistakes, all that is left to do is browse through our kitchen models and select the one that is right for you.



## YOUR DREAM KITCHEN A-TO-Z

## **AIRSLATE**

A beautiful kitchen must have a gorgeous tiles and Porcelanosa's Airslate tiles offers a variety of textures and colors. Airslate tiles are large format natural stone slabs that feature a plexiglass membrane that allows it to curve and mold onto a surface which makes it ideal for installing on uneven surfaces.

## **BACKSPLASH**

Add some personality or create a focal point to a usually overlooked part of the kitchen. Adding a backsplash can change the entire rooms' appearance and feel without having to redo the entire space.

# **CEILING LIGHTS**

For modern kitchens with personality, ceiling lights are the best choice, although it is also important to choose lighting that fits in with your style of kitchen.

# DRAWER SPACE

Our kitchens offer many drawer options, featuring super slim sizes and styles that maximimize space and storage.

## E **EMOTIONS KITCHEN**

The contemporary kitchen range designed to thrill. Its new and carefully planned range of finishes, its surprising solutions, the finest materials, the use of state-of-the-art production machinery and impeccable design are the hallmarks of the excitingly new Emotions kitchen line.

## **FINISHES**

With a large selection of finishes including Krion Solid Surface and Xtone options, you can tailor your kitchen to fit your home and your decorating style.

## **GATHERING SPACE**

Our designs are focused on uniting the kitchen and living spaces, with many kitchens featuring concealed options to hide the work space when not in use, creating more space for social get-togethers.

## Н **HANDLES**

From sleek and integrated to push models, we have a variety of handles to finish your cabinetry options.

# **ISLANDS**

# Make the most of the focal point of your kitchen - add a

sleek Xtone or Krion® Solid Surface countertop, or even incorporate storage units, oven and table space.

## JEWEL TONES

Add an unusual pop of color with jewel toned tiles. New lines like Ronda, Malaga and Sevilla feature a variety of vibrant colors to choose from.

Porcelanosa's KRION® Solid Surface 1100 Snow White color features KRION® Eco-Active Solid Technology (KEAST). When this shade is in contact with light, it will be able to purify the air, selfclean, expel harmful bacteria, and eliminate chemical products, making it a smart choice for kitchen countertops.

# **LAMINATES**

From cabinet finishes to floor and wall tiles, our laminates are a great way to bring the look of hardwood into your home without the maintenance. When it comes to realistic textures for tile, our Natural collection truly emulates the natural surfaces of a real wooden plank. If you prefer a tile with a brushed wood look, then our Life collection is an ideal choice. The possibilities are endless with Porcelanosa's laminate floorings that look like oak, beech, ash and chestnut wood and are able to warranty Porcelanosa quality standards at a more affordable price.

## M

## MULTIPLE FINISHES

From Laminates, Lacquers, and Veneers for cabinetry to Xtone and Krion® Solid Surface for countertops, mix and match from a variety of different finishing options.

## NATURAL MATERIALS

Natural materials can be incorporated into kitchens in a wide range of ways, such as the use of natural stone for countertops, or stone or natural woods for backsplashes, creating oneof-a-kind settings that lend a sense of harmony to the entire room. Flooring is another way of incorporating natural materials into kitchens, using stone, natural wood, laminate flooring or LinkFloor.

## OPEN SHELVING

There is a growing tendency toward open spaces, where everything is visible. This also extends to the kitchen, which is why the units tend to feature more and more

open shelving, where the jars, spices, glasses and plates can all be seen. This means that they become part of the décor, reminiscent of prominent markets and bars in some of the world's most cosmopolitan cities.

## **PANTRY**

Our kitchens offer multiple options for pantry storage: choose from full length cabinets, concealed door systems, open shelving, and more. Deep drawers and organizers also add to space optimization.

## Q

## QUIET-CLOSING **DRAWERS**

Our cabinets feature an innovative soft close system, which not only makes the opening and closing easier, but also provides functionality and ease with regard to everyday use.

## RESIDENCE KITCHENS

Residence kitchens are contemporary and minimalist, characterised by their cuttingedge features that create spaces combining design and state-of-the-art elements. Its streamlined, straight line kitchens feature minimalist designs with an extensive range of available finishes, making them the ideal choice for any setting.

## S SINKS

Choose from stainless steel options or KRION® Solid Surface. The solid surface kitchen sinks developed by Krion® combine forms and colors to configure special, unique spaces. With our latest generation material, you will be able to combine and adapt your kitchen sink to the rest of the kitchen to obtain a personalized design. Furthermore, its composition of natural minerals and high resistance resins facilitate the durability and quality of this compact material.

## T TILE

Floor and wall tiles and backsplashes can add the finishing touch to your kitchen space. Porcelanosa offers a variety of looks for tile, including wood look, stone, mosaic, dimensional, patterned, marble look, and more.

## U UNIQUE COUNTERTOPS

Thanks to materials like XTONE and KRION® Solid Surface, your possibilities are endless. Utilize Xtone slabs to create a countertop thats seamless and lightweight, or opt for a Krion countertop with smooth edges and integrated sinks.

## V VARIETY OF KITCHEN OPTIONS

<u>U-Shaped Kitchen</u>
The open-format U Style
Kitchen are perfect for anyone
in a loft where space is not
ample.

<u>Linear Kitchen</u>
The Linear Kitchen is geared

toward apartments and projects.

Island Kitchen
A typical kitchen style with
an island, perfect for
entertaining guests. Designs
are available in a variety

of finishes and with open

shelving.

Galley Kitchen
The Galley Kitchen maximizes
efficiency when lacking
space, due to its narrow
footprint.

Peninsula Kitchen
Peninsula kitchens offer
three sides of functionality,
essentially adding an island
that is connected to the rest of
the kitchen.

## WIDE RANGE OF COLORS

Ranging from bright cobalt blue to sleek white gloss, each kitchen range comes in a variety of colors.

## X XTONE

Porcelanosa's XTONE large format porcelain slabs can be used to create sophisticated, elegant, and functional designs regarding countertops and tables. The new high performance material is made up of sintered porcelain with pure minerals that are compacted and created with the most advanced technological development all the while featuring a stunning, avant-garde design. It is an easily maintainable material that is highly resistant to stains, chemicals, heat and burns, thermal shock, scratching, water, and UV rays.

## YOUR VISION BROUGHT TO LIFE


Visit our showrooms today to meet with one of our in-house kitchen design specialists. Bring photos showing your inspiration for your dream kitchen. They will work with you to turn your vision it into a reality.

## Z ZONES

Porcelanosa makes it easy to create different zones in one space. With certain models, the countertop can be concealed during cooking and revealed for socializing. Others feature storage and organization options that can be hidden and tucked away.

FOR MORE INFORMATION ON KITCHENS, VISIT:

WWW.PORCELANOSA-USA.COM/KITCHENS





## KITCHEN PLANNING GUIDE

PREPARE FOR YOUR INITIAL KITCHEN CONSULTATION WITH THE PORCELANOSA KITCHEN PLANNING GUIDE!

## STEP 1: TELL US ABOUT YOURSELF

NAME:	
ADDRESS:	
_	
_	
E-MAIL:	
PHONE:	
WHAT IS YOUR F	ROLE IN THE PROJECT?
HOMEOWNER	ARCHITECT DESIGNER CONTRACTOR DEALER
PREFERRED SHOWROOM:	
PORCELANOSA SALES ASSOCIA	PORCELANOSA TE: KITCHEN DESIGNER:
WHAT IS YOUR E	BUDGET?
\$0 - \$10,000	\$10,000 - \$20,000 - \$30,000 + \$30,000 +
WHAT IS YOUR T	IMELINE?
IN THE NEXT 3 MONTHS	IN THE NEXT IN THE NEXT MORE THAN 12 6 MONTHS 12 MONTHS MONTHS FROM NOW



## STEP 2: TELL US ABOUT YOUR CURRENT KITCHEN

In order to fully understand the scope of your project, dimensional plans of your existing kitchen must be brought to your first planning meeting. A dimensional plan can be obtained from your contractor, or can be drawn out with the grid below.

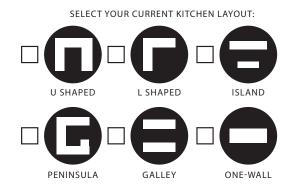


DON'T FORGET TO INDICATE THESE ITEMS IN YOUR DIAGRAM:

- LENGTH OF ROOM
- · WIDTH OF ROOM
- WINDOWS
- DOORWAYS

IF YOU KNOW WHERE THESE ITEMS WILL GO, FEEL FREE TO MARK THEM ON YOUR DIAGRAM:

- PLACEMENT OF APPLIANCES (STOVE, RANGE, DISHWASHER, ETC.)
- SINKS





ARE YOU PLANNING ON CHANGING THE CURRENT LAYOUT OF YOUR KITCHEN? IF SO, HOW?
PLEASE DESCRIBE THE APPLIANCES, DOORS, AND WINDOWS THAT YOU HAVE, AND MAKE SURE TO INDICATE WHERE THEY ARE IN YOUR DRAWING ON THE PREVIOUS PAGE.
WHAT DO YOU CURRENTLY USE YOUR KITCHEN FOR?
WHAT DO YOU CURRENTLY USE YOUR KITCHEN FOR?

## ABOUT YOUR CURRENT KITCHEN:

Take photos of your kitchen using your smart phone and bring them for your appointment. This along with your layout diagram will help your Porcelanosa Kitchen Designer understand the space that they are going to be helping you create. In the lines below list the things that you like and dislike about your current kitchen.



## STEP 3: TELL US ABOUT YOUR DREAM PORCELANOSA KITCHEN

KITCHEN MUST HAVES:					
EXTRA COUNTERTOP SPACE	SEPARATE DINING AREA	ADDITIONAL SEATING	ADDITIONAL SHELVING		
DOUBLE SINKS	LIGHTING UNDER CABINETS	SCRATCH-RESISTANT SURFACES	ADDITIONAL STORAGE		
DARK COLORS	LIGHT	SOLID COLORS	WOOD		
OTHER:	OTHER:	OTHER:	OTHER:		
INSPIRATIONAL IMAGES:					

## INSPIRATIONAL IMAGES:

Bring in photos showing your inspiration for your dream kitchen to go over with your Porcelanosa kitchen designer. Simply doing a Google search or using applications like Instagram and Pinterest will give you access to a variety of

# PORCELANOSA® SHOWROOMS

## **CALIFORNIA**

Anaheim 1301 S. State College Blvd., Suite E Anaheim, CA 92806 Phone: 714.772.3183

San Diego 8996 Miramar Road, Suite 100 San Diego, CA 92126 Phone: 858.322.6012

San Francisco 78 Division Street San Francisco, CA 94103 Phone: 415.593.7763

San Jose 391 East Brokaw Road San Jose, CA 95112 Phone: 408.467.9400

Walnut Creek 1401 N. Broadway Walnut Creek, CA 94596 Phone: 925.952.7430

West Hollywood 8900 Beverly Blvd., Suite 101 West Hollywood, CA 90048 Phone: 310.300.2090

## **COLORADO**

Denver - Denver Design District 601 S. Broadway, Suite A Denver, CO 80209 Phone: 303.802.3210

## CONNECTICUT

Riverside 1063 East Putnam Ave Riverside, CT 06878 Phone: 203.698.7618

## **DISTRICT OF COLUMBIA**

Washington, DC 1000 Connecticut Ave NW Washington, DC 20036 Phone: 202.204.1655

## **FLORIDA**

Miami - Doral 8700 N.W. 13th Terrace Miami, FL 33172 Phone: 305.715.7153

Miami - Design District 3705 Biscayne Boulevard Miami, FL 33137 Phone: 786.329.6753 Pompano Beach 3400 N. Powerline Road Pompano Beach, FL 33069 Phone: 954.968.7666

## **GEORGIA**

Atlanta - Buckhead Square 3255 Peachtree Road NE Suite B Atlanta, GA 30305 Phone: 404.973.0640

## **ILLINOIS**

Chicago Luxe Home at the Merchandise Mart 222 Merchandise Mart Plaza Suite 149 Chicago, IL 60654 Phone: 312.204.6220

Lincoln Park 1001 West North Ave Chicago, IL 60642 Phone: 312.204.6220

## **MARYLAND**

North Bethesda 11500 Rockville Pike North Bethesda, MD 20852 Phone: 240.290.1120

Rockville (Warehouse/Distribution & Outlet) 701 Dover Road, Unit B Rockville, MD 20850 Phone: 301.294.8193

## **MASSACHUSETTS**

Boston Boston Design Center 1 Design Center Place, Suite 505 Boston, MA 02210 Phone: 617.963.7666

Chestnut Hill Chestnut Hill at the Street 55 Boylston Street, #5550 Chestnut Hill, MA 02467 Phone: 617.608.0167

## **NEW JERSEY**

East Brunswick 252 Route 18 North East Brunswick, NJ 08816 Phone: 732.613.1915

Paramus 65 Route 17 South Paramus, NJ 07652 Phone: 201.712.0556

Ramsey (Corporate Headquarters) 600 Route 17 North Ramsey, NJ 07446 Phone: 201.995.1310

## **NEW YORK**

Brooklyn 33 35th Street, Ste. A-101 Brooklyn , NY 11232 Phone: 929.239.3260

Manhattan (Flagship Showroom) 202 Fifth Avenue New York, NY 10010 (Intersection: Fifth Ave., Broadway, & E. 25th St.) Phone: 646.751.1180

Westbury 775 Old Country Road Westbury, NY 11590 Phone: 516.338.0097

## **PENNSYLVANIA**

King Of Prussia 645 W. Dekalb Pike (US Rt. 202) King Of Prussia, PA 19406 Phone: 484.751.0050

### **TEXAS**

Austin 1000 E 50th St, Suite B Austin, TX 78751 Phone: 214.931.9610

Dallas - Decorative Design Center 1617 Hi Line Drive, Suite 415 Dallas, TX 75207 Phone: 214.377.2327

Dallas (Showroom/Distribution Center) 11639 Emerald Street, Suite 100 Dallas, TX 75229 Phone: 469.310.2870

Houston 4006 Richmond Avenue Houston, TX 77027 Phone: 281.605.2770

## WASHINGTON

Seattle 88 Spring Street, #120 Seattle, WA 98104 Phone: 206.673.8395

## CANADA

Montreal 6090 Ch.De La Cote-St-Luc Montreal, QC H3X 268 Phone: 438.221.8705

Toronto 735 Caledonia Road Toronto, ON M6B 4B3 Phone: 416.782.5394

Vaughan 8905 Highway 50, Unit 2 Vaughan, ON L4H 5A1 Phone: 905.454.1053



